# Aritco 7000 Flexi

sons and goods

111 3

# Aritco 7000 Flexi

nuziek

Aritco 7000 Flexi is a version of the Aritco 7000 lift that is intended for both persons and goods. A risk assessment has been conducted to assess the additional risk that will come when using the platform for both persons as well as for goods. Measures to reduce these risks have been taken and they are now implemented for Aritco 7000 Flexi. Aritco 7000 Flexi has its own certificate.

rna

sparrir

orn

#### Several advantages offered by Aritco 7000 Flexi:

- Certificate for persons and goods
- Optimal design and size
- 'A' rated energy consumption according to VDI4707
- 95% recyclable materials
- Environmental classification by the Swedish Sunda Hus organization
- Patented screw/nut technology (no oil that can leak)
- The lowest maintenance and operating costs on the market



#### Certified partner:

# Landmark Lifts

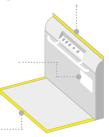
29 Charter Gate, Quarry Park Close, Moulton Park, Northampton, NN3 6QB, United Kingdom t: 01604 671007 f: 01604 671017 e: info@landmarklifts.co.uk w: www.landmarklifts.co.uk

### Standard for Aritco 7000 Flexi:

Platform with security list mounted behind the platform faceplate painted in yellow (RAL 1018). Valid when having a half height wall.

٨

Loading information label. The label is placed on the platform with pictograms warning.



Platform with safety edge painted in yellow (RAL 1018).

Certificate for persons and goods.

#### **Option:**

Steel kerb. For extra protection of the platform and the shaft walls. The steel kerb is a 90 mm high steel frame placed on all sided on the platform, except for door sides. It is recommended when using the lift also for goods.



Landmark Lifts is a trading name of N L C Nova Lift Co. Limited, a private limited company registered in England and Wales with company number 03423173 whose registered office address is: Nova House, 162 Pratling Street, Aylesford, Kent, ME20 7DH. VAT No: 725 5204 53 Part of the NLC Nova Group

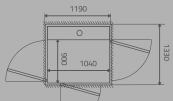
# Aritco 7000 Flexi



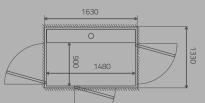
GLASS ------4 different glass types to choose fror



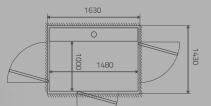




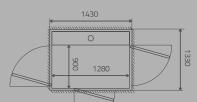
Size: 900 × 1040 mm Rated load: 250 kg / 2 pers. Wheelchair: -



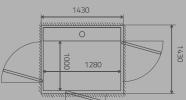
Size: 900 x 1480 mm Rated load: 410, 500 kg / 5, 6 pers. Wheelchair: A or B with attendent\*



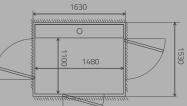
Size: 1000 x 1480 mm Rated load: 410, 500 kg / 5, 6 pers. Wheelchair: A or B with attendent\*



Size: 900 x 1280 mm Rated load: 410 kg / 5 pers. Wheelchair: Lone user or type A\*



Size: 1000 x 1280 mm Rated load: 410 kg / 5 pers. Wheelchair: Lone user or type A\*



Size: 1100 x 1480 mm Rated load: 410, 500 kg / 5, 6 pers. Wheelchair: A or B with attendent, adjacent entry\*



FLOOR







Size: 1000 x 1980 mm Rated load: 500 kg / 6 pers. Wheelchair: A or B with attendent\*

Size: 1100 x 1580 mm Rated load: 500 kg / 6 pers. Wheelchair: A or B with attendent, adjacent entry\*

## Product summary

