UNIQUELY DESIGNED FOR YOUR HOWE

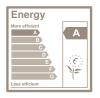
Aritco HomeLift

Datasheet 2019

We know every home is unique, and your home is a special place for you. You have picked every colour, every piece of furniture and every bit of decoration to create a home that is designed for your family, for your life and for your comfort.

Aritco HomeLift is designed to be that extra feature of your home. It is decorative and is a spectacular design feature, which makes your home unique. It provides you with that extra feeling of luxury, and it ignites the full potential of your home.

For more information please visit aritco.com











Certified partner:



Landmark Lifts, Nova House, 162 Pratling Street, Aylesford, Kent, ME20 7DH, United Kingdom t: 0845 8888 767 e: info@landmarklifts.co.uk w: www.landmarklifts.co.uk

DESIGNLIGHT

CARRIER AND CONTROL

The carrier consists of the L-shaped platform and a DesignWall that moves up and down when you travel in the lift. The lift is controlled from the control panel in the middle of the DesignWall. By turning and pushing the unique SmartControl on the control panel, you choose the floor and start the journey.

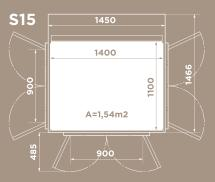


Doors are installed in the lift walls on each floor. The doors are double doors, i.e. two leaves with a central opening. The door leaves are made of glass with painted profiles.

LIFT GLASS







Size: 1100 x 1400 mm Rated load: 400 kg / 5 pers.

LIFT FLOOR

S5





880

830

A=0.5m2

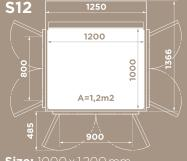




Size: 1000 x 830 mm **Rated load:** 250 kg / 3 pers.

S9 880 830 A=0,91m2

Size: 1100 x 830 mm **Rated load:** 250 kg / 3 pers.



Size: 1000 x 1200 mm **Rated load:** 400 kg / 5 pers.

Rated load: 250 kg / 2 pers.

Size: 600 x 830 mm

TOP HEIGHT mum mm

INSTALLATION

Recessed installation 37 mm below floor

Installed directly on the floor with a ramp

Power supply:

TYPE OF LIFT

Home lift intended for installation in private homes.
Only to be
used in buildings without
public access.



Max **0,15 m/s** Max **0,30 m/s** outside Europe



screw and nut system

TRAVEL HEIGHT

 $15\,000$ limeter

CONTROL FROM CARRIER CONTROL PANEL

Hold to run – press and hold **For installations outside Europe**

One touch operation (press one time)



2 to 6 floors



comes with a 24 month warranty. The screw and nut assembly has

TECHNICAL COMPLIANCE

European standard EN 81-41